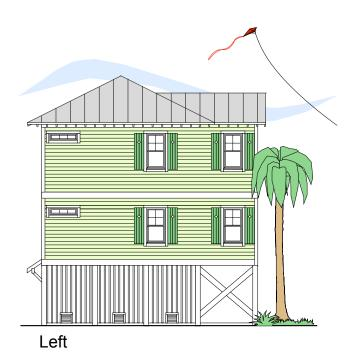
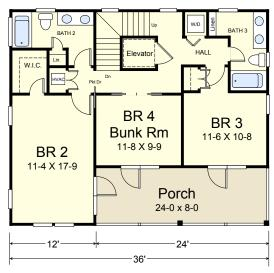
SAWGRASS 1966-4E

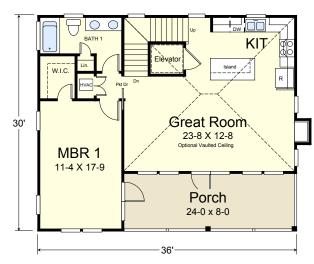




Street Front



FIRST FLOOR 888.0 SF 8' ceiling heights



SECOND FLOOR 888.0 SF 9' flat ceilings



www.coastaldesigns.com PO Box 379 \cdot Wrightsville Beach \cdot NC \cdot 28480 \cdot 910-616-6905 Copyright © 2005-2018, Coastal Designs

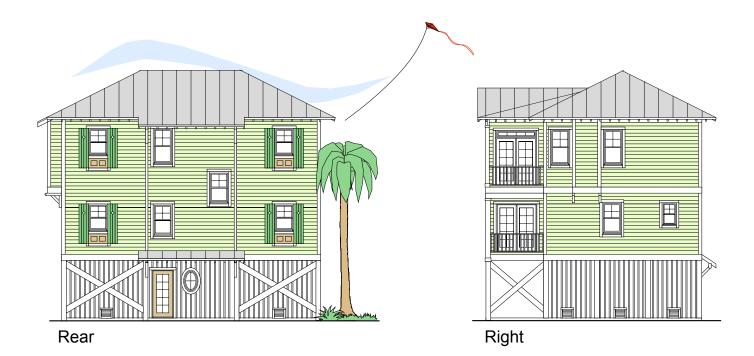
This plan depicts a sketch plan, designer reserves the right to make changes and modifications for improvements. Measurements and dimensions are approximate.

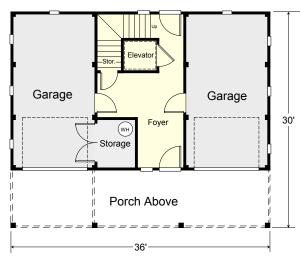
SAWGRASS 1966-4E

1,966 square feet living area 4 bedrooms, 3 baths, elevator 36'-0" wide x 30'-0" deep x 34'-8" high Ground Floor 190.0 SF

First Floor 888.0 SF Second Floor 888.0 SF Total (Living) 1,966.0 SF Porches 384.0 SF

SAWGRASS 1966-4E





GROUND FLOOR 190.0 SF 8' ceiling heights



www.coastaldesigns.com PO Box 379 \cdot Wrightsville Beach \cdot NC \cdot 28480 \cdot 910-616-6905 Copyright © 2005-2019, Coastal Designs

This plan depicts a sketch plan, designer reserves the right to make changes and modifications for improvements. Measurements and dimensions are approximate.

SAWGRASS 1966-4E

1,966 square feet living area 4 bedrooms, 3 baths, elevator 36'-0" wide x 30'-0" deep x 34'-8" high Ground Floor 190.0 SF

First Floor 888.0 SF Second Floor 888.0 SF Total (Living) 1,966.0 SF Porches 384.0 SF